

The Elipse® Balloon: Multi-Center Experience in 691 Patients

S. Al-Sabah¹; C. Giardiello²; M. Al-Kuwari³; M. Al-Kandari⁴; S. Ekrouf⁵; S. Al-Subei⁶; R. Turro Arau⁷; A. Caballero⁸; A. Sabahi⁹; A.H. Al-Ghamde¹⁰; H. Al-Naami¹¹; M. Jamal¹⁴; N. Al Shemeri¹⁵; M. Asad¹⁵;M. Al Heify¹⁶; W. Buhaimed¹⁸; T. Al Khedr¹⁹; M. Al Haddad¹⁹; A. Juwaid¹⁹; A. Al-Mulla¹; I. Nagi⁴; S. Kolmer¹²; M. Alemadi³; R. Ienca¹³; M. Sanchez⁷; R. Schiano²; A. Genco¹³

¹Royal Hayat Hospital (Kuwait); ²Pineta Grande Hospital (Italy); ³Al Emadi Hospital (Qatar); ⁴Sabah Hospital (Kuwait); ⁵Amiri Hospital (Kuwait); ⁶Faisal Clinic (Kuwait); ⁷Centro Medico Teknon (Spain); ⁸Clinica la Luz (Spain); ⁹Jeddah National Hospital (Saudi Arabia); ¹⁰GNP Hospital (Saudi Arabia); ¹¹Al Manaa General Hospital (Saudi Arabia); ¹²IPCO Institute (France); ¹³Sapienza University (Italy); ¹⁴Dar Al Shifa Hospital(Kuwait); 15Al Adan Hospital(Kuwait); 16Hadi Hospital(Kuwait); 18Al Amiri Hospital(Kuwait); 19We Care Clinic(Kuwait);

Introduction

Intragastric balloons are recognized as safe and effective weight loss devices. A new balloon not needing endoscopy (Elipse Balloon, Allurion Technologies, USA) is now in commercial use in Europe and the Middle East.

Aim

To evaluate post-market results in 13 international Elipse Balloon centers of excellence.

Methods

The Elipse Balloon is enclosed in a small capsule that is swallowed and is filled with 550mL of liquid. The balloon remains in the stomach for approximately 4 months after which it spontaneously opens, empties, and is excreted. Patients receive nutritional counseling every 2 weeks. Approximately 3,000 balloons have been placed to date. Data were collected from large volume centers that treated patients with a BMI between 27-45 kg/m².



- 13 centers from 6 countries participated
- Weight loss data (starting weight, ending weight) was collected from each site
- Adverse events were reported by the site were also included in the data set

Results

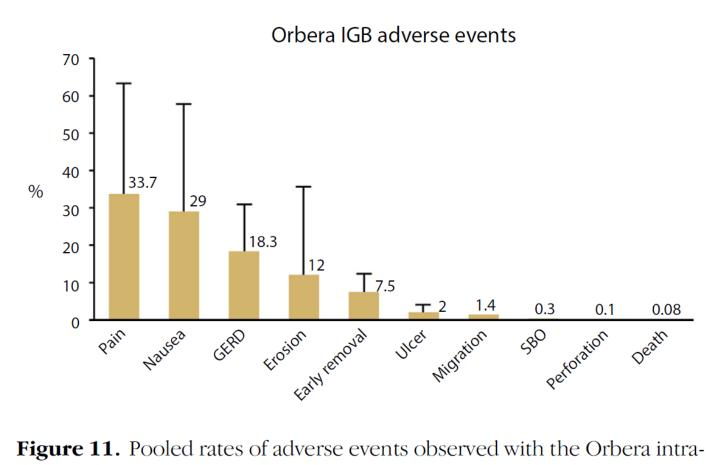
| | Baseline Characteristics |
|-------------|---------------------------------|
| n | 691 |
| Age (yrs) | 35.9 ± 5.3 |
| Gender | 152M / 539F |
| Weight (kg) | 99.4 ± 10 |
| BMI (kg/m²) | 36.6 ± 4.8 |

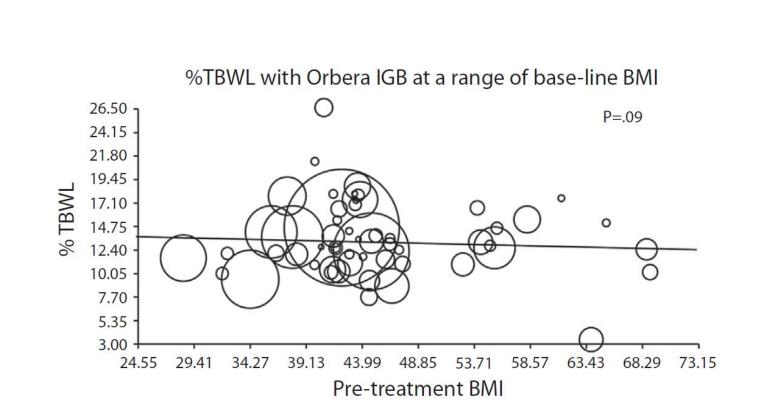
| | 4-Month Results |
|-----------------------|-----------------|
| Weight Loss (kg) | 13.5 |
| % EWL | 54.5% |
| % TBL | 14% |
| BMI Reduction (kg/m²) | 5.1 |

- 11 balloons (1.5%) were removed early due to symptoms of balloon intolerance.
- 3 bowel obstructions occurred requiring laparoscopic removal. One of these patients was contraindicated due to a history of multiple abdominal surgeries.
- 6 empty balloons were vomited uneventfully.

Discussion

Other intragastric balloons have reported similar weight loss and serious adverse event rates to those presented here for the Elipse Balloon (Abu Dayyeh et al., 2015):





gastric balloon (IGB). SBO, small bowel obstruction.

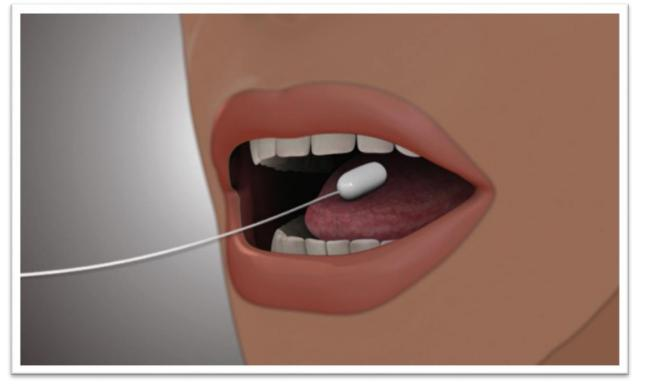
Conclusion

This retrospective, multi-center experience demonstrates that the Elipse Balloon is a safe and effective weight loss device.

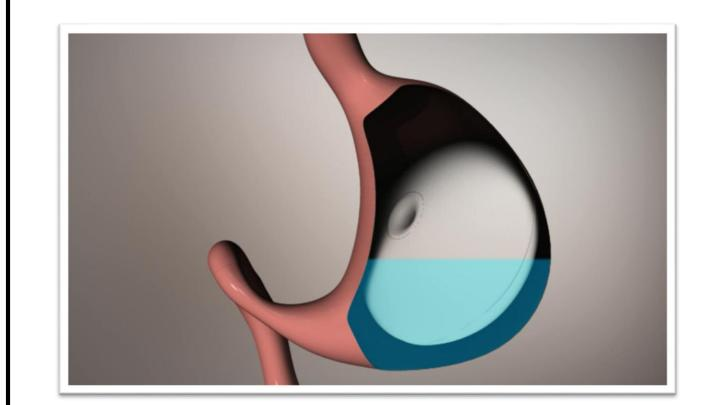
The Elipse Balloon



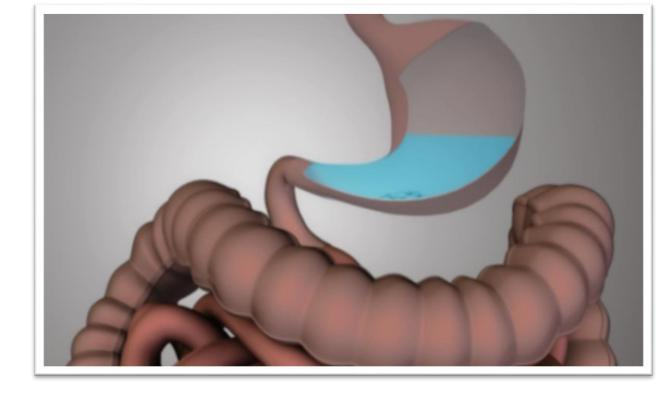
Elipse Balloon is swallowed filled and through a thin catheter.



The Elipse Balloon is swallowed



Filled to 550mL



Remains in the stomach for 4 months



4. Spontaneously empties and is excreted in the stool